





COMPONENTS

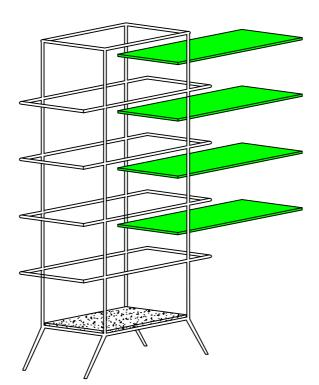


STEP 1.



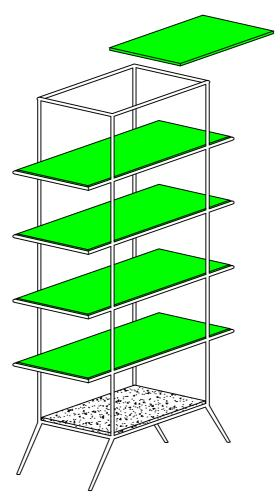
FIRST OF ALL TAKE THE GIVEN TERRAZZO TOP WITH THE HELP OF 2 - 3 PEOPLE AND PLACE IT IN THE LAST SHELF AS SHOWN IN THE IMAGE ABOVE.

STEP 2.

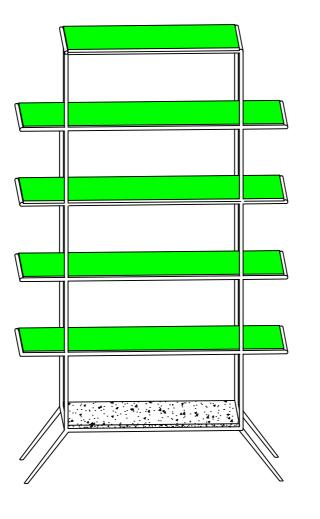


NOW PLACE THE BIG GLASS TOPS ONE BY ONE IN THE SHELF WITH THE HELP OF 2 - 3 PEOPLE AS SHOWN IN THE ABOVE IMAGE.





NOW PLACE THE SMALL GLASS TOP AT THE TOP SHELF WITH THE HELP OF 2 - 3 PEOPLE AS SHOWN IN THE ABOVE IMAGE.



FULLY ASSEMBLED STRUCTURE.